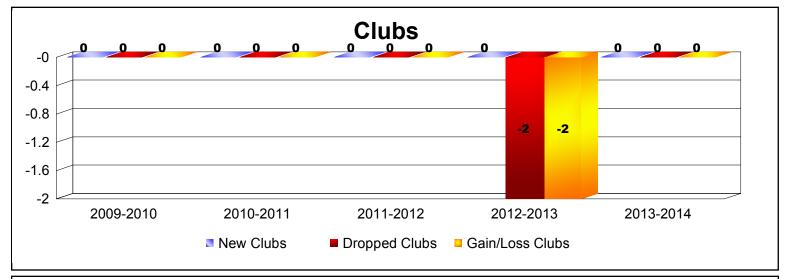
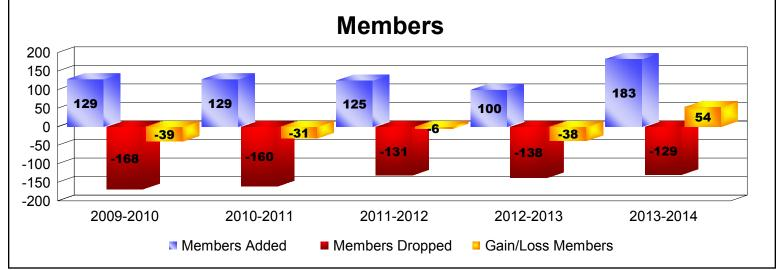
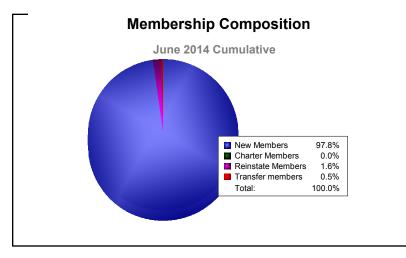
District 332 E

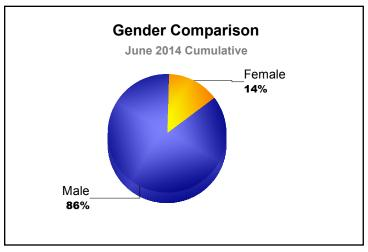
As of June 2014 Cumulative

Year	New Clubs	Dropped Clubs	Gain/ Loss Clubs	New Members	Charter Members	Reinstate Members	Transfer Members	Total Member Added	Total Members Dropped	Gain/ Loss Members
2009-2010	0	0	0	125	0	3	1	129	-168	-39
2010-2011	0	0	0	125	0	2	2	129	-160	-31
2011-2012	0	0	0	124	0	1	0	125	-131	-6
2012-2013	0	-2	-2	98	0	2	0	100	-138	-38
2013-2014	0	0	0	179	0	3	1	183	-129	54
Average	0	0	0	130	0	2	1	133	-145	-12









MBR0065 Page 1 of 1 9/2/2014 12:30:39PM